S&P Global Ratings

Industry Top Trends 2022

Chemicals

A More Entrenched Recovery With New Challenges



What's changed?

Broad-based recovery in end markets creates potential for more sustained chemical earnings and for lower end-market concentration risks.

Pandemic-related supply constraints should continue, perhaps for longer than we initially anticipated.

Inflationary pressures, in particular around raw material costs, transport/freight, and personnel/labor, will become an important credit factor.

What are the key assumptions for 2022?

Macroeconomic stability, in the absence of pandemic-related, geopolitical, or other demand shocks, and ongoing access to global and regional capital markets, support our stable outlook and offset some of the sector-level credit risks.

Ability to pass on most cost pressures generally, and particularly around petrochemicals and fertilizers, should support margins.

Neutral or supportive financial policy, especially around shareholder rewards or mergers and acquisitions, should support current credit metrics.

What are the key risks around the baseline?

Demand shock. Strong demand growth in recent years and a diversity of end markets have supported credit quality and offset risks related to supply chain, inflation, and other disruptions. A sustained stagnation in, or reversal of, this growth will weaken the sector's credit metrics relative to expectations.

Decline in pricing power would reduce the sector's ability to maintain margins in the face of rising costs.

Uncertainty caused by inflation. Chemical markets have functioned for over a decade mostly in the absence of meaningful global cost inflation, and with a gradually improving global supply chain. This year could derail these trends.

This report does not constitute a ratings action

January 25, 2022

Authors

Paul Kurias

New York + 1 212 438 3486 paul.kurias @spglobal.com

Danny Huang

Hong Kong + 852 2532 8078 danny.huang @spglobal.com

Paulina Grabowiec

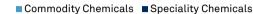
London + 44 20 7176 7051 paulina.grabowiec @spglobal.com

Ratings trends and outlook

Global Chemicals

Chart 1

Ratings distribution



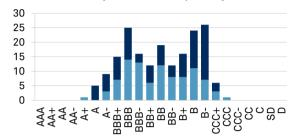


Chart 3

Ratings outlooks

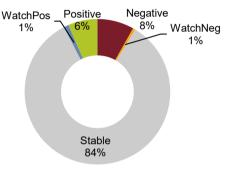
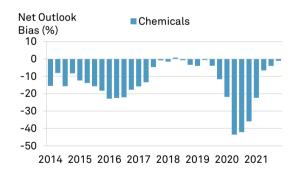


Chart 5

Ratings outlook net bias



Source: S&P Global Ratings. Ratings data measured at quarter end.

Chart 2

Ratings distribution by region

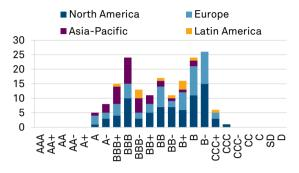


Chart 4

Ratings outlooks by region

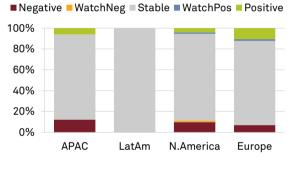
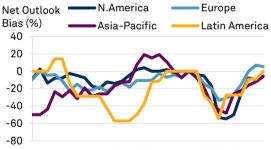
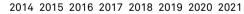


Chart 6

Ratings net outlook bias by region





Chemicals

Ratings trends and outlook

We expect ratings will stabilize in 2022 following a year of recovery from the recessionary conditions of 2020. Despite some credit challenges, we believe companies will by and large benefit from steady demand and macroeconomic conditions. Reflecting these assumptions, over 80% of outlooks are currently stable.

Main assumptions about 2022 and beyond

1. Stable fundamentals

Strength in demand--even for some cyclical commodity chemicals--underpins our nearterm view on the sector. While we expect supply to improve gradually, especially in the second half, we don't expect an oversupply situation for most chemicals. The resulting favorable supply-demand outlook for most chemicals should support credit quality. Specialty chemical producers, including some paints and coatings producers that experienced unusual weakness in demand last year, should experience more stable demand. In some commodity chemicals, where the supply-demand balance is usually more volatile than at specialty chemicals, supply could increase but not to an extent that creates excess supply.

2. Chemical companies by and large pass on inflationary cost pressures

For both specialty and commodity chemicals, input costs are likely to rise. Specialty chemical producers typically tend to find it easier to pass on cost increases relative to commodity producers. However, this year we expect many commodity producers will also benefit from favorable demand and pass on most of these cost increases. There will be exceptions, especially at lower-rated companies and at companies with relative weaknesses in market positions, but we also expect some instances of margin expansion, in subsectors such as fertilizers, which could benefit from exceptionally favorable market conditions.

Credit metrics and financial policy

Credit metrics of chemical companies will stabilize in 2022, following a recovery in end market demand. While there will be differences by region or subsector, on balance, we expect a relatively comfortable median leverage in our global chemical portfolio of just above 3.0x on an adjusted basis.

Strong balance sheets and healthy cash positions after a robust 2021 raise the risk of a shift to more-aggressive financial policies, such as those that would deploy the accumulated capital for mergers and acquisitions (M&A) or shareholder distributions. Most of the acquisitions will probably support our view of business profiles, leading to potential strengthening of market positions, diversification of geographical presence, and the opportunity for growth. Nevertheless, these investments will be made against a still-uncertain market environment, with mounting inflationary pressures, supply chain disruptions, and the COVID-19 pandemic that has not quite run its course. Notwithstanding our assumption of ongoing healthy cash flows in 2022, the return to aggressive financial policies may set back balance sheet improvements attained in 2021.

Key risks or opportunities around the baseline

1. Unexpected softening in chemical demand

The unlikely delinking of chemical demand from our anticipated positive global GDP growth, or a downturn in global GDP, could undermine our assumption for steady demand growth at a time of rising input costs. This would almost certainly weaken earnings and credit metrics across the board. Companies have varying levels of cushion under credit metrics at their current ratings, but generally speaking lower-rated companies have less ability to withstand shocks of this nature. In such a situation, downgrades could increase, especially at lower-rated companies.

2. Pricing power at chemical companies weakens

Chemical companies, especially commodity producers that typically have less pricing power than specialty producers, typically depend on favorable market conditions, in addition to their market position, to retain pricing power. Not all chemical companies have customer contracts with built-in cost pass-through mechanisms. A loss of pricing power at a time of cost inflation could pressure margins more than we anticipate. This risk may be heightened in developing regions such as Brazil or Argentina, which have a history of extraordinary levels of inflation.

3. Rising inflation throws up unfamiliar challenges

The chemical sector has not seen broad-based cost inflation in a while, and could face demand pressures if customers switch to lower-cost alternate products, or simply hold off on chemical purchases where feasible. These risks increase if inflation remains a factor for longer than a year, raising the odds that continuously rising prices weaken demand. Even for chemicals that are not entirely substitutable, demand could decline in a high-cost environment. For example, some paints and coating manufacturers have revised their product formulations to reduce the cost of a key input, such as titanium dioxide, during previous periods of high input prices.

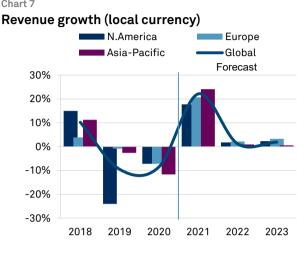
Steady or rising demand for a varied range of chemicals, from a diverse range of end markets, should shore up credit metrics this year. However, the extent and duration of the stability--or strengthening--of these metrics at individual companies is uncertain. In our base case, sector average or median leverage metrics (such as debt to EBITDA and funds from operations to debt) are stable through the end of 2023, even as EBITDA margin declines slightly. Sector level numbers don't necessarily reveal company-specific risks. The sector risks, including a potential softening in chemical demand/pricing power and rising inflation, will impact individual companies in different ways, and will hurt more, generally, at low-rated or more financially aggressive companies.

Even at the sector level, the generally stable conditions over the next 12 months are the product of unusual circumstances that won't last forever. At some point, chemical end markets will no longer be in recovery mode from an increasingly distant 2020 recession, while supply issues will likely sort themselves out, benefitting some companies but perhaps setting the stage for a less favorable supply-demand balance for others. These changes will undoubtedly bring on new challenges, but for now, a more entrenched and widespread recovery benefits credit quality at most chemical companies.

Industry forecasts

Global Chemicals

Chart 7



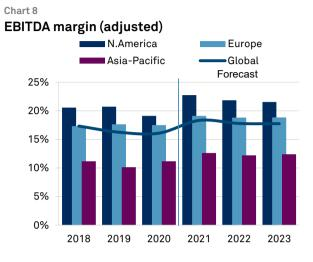


Chart 9

Debt / EBITDA (median, adjusted)

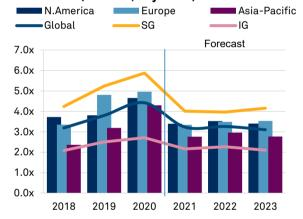
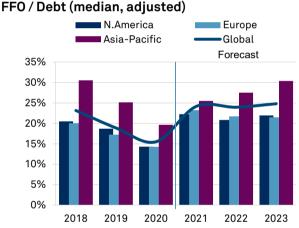


Chart 10



Source: S&P Global Ratings. Revenue growth shows local currency growth weighted by prior-year common-currency revenue-share. All other figures are converted into U.S. Dollars using historic exchange rates. Forecasts are converted at the last financial year-end spot rate. FFO—Funds from operations.

Cash, debt and returns

Global Chemicals

Chart 11

Cash flow and primary uses

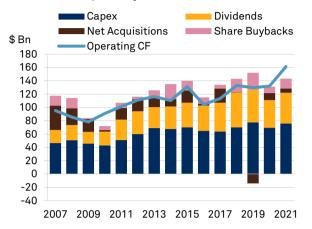


Chart 13

Fixed versus variable rate exposure

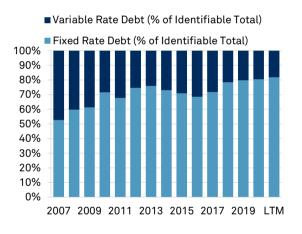
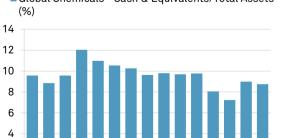


Chart 15

Cash and equivalents / Total assets



2007 2009 2011 2013 2015 2017 2019 LTM

Global Chemicals - Cash & Equivalents/Total Assets

Chart 12

Return on capital employed

Global Chemicals - Return On Capital (%)

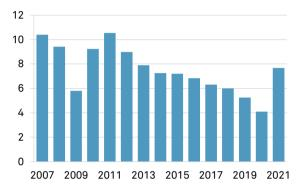


Chart 14

Long term debt term structure

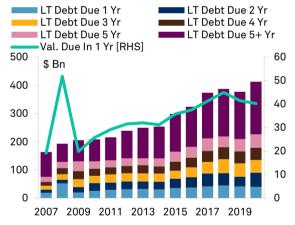
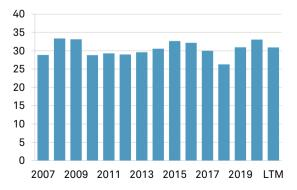


Chart 16

Total debt / Total assets

Global Chemicals - Total Debt / Total Assets (%)



Source: S&P Global Market Intelligence, S&P Global Ratings calculations. Most recent (2021) figures are using last 12 months (LTM) data.

2

0

Copyright © 2022 by Standard & Poor's Financial Services LLC. All rights reserved.

No content (including ratings, credit-related analyses and data, valuations, model, software or other application or output therefrom) or any part thereof (Content) may be modified, reverse engineered, reproduced or distributed in any form by any means, or stored in a database or retrieval system, without the prior written permission of S&P Global Market Intelligence or its affiliates (collectively, S&P Global). The Content shall not be used for any unlawful or unauthorized purposes. S&P Global and any third-party providers, as well as their directors, officers, shareholders, employees or agents (collectively S&P Global Parties) do not guarantee the accuracy, completeness, timeliness or availability of the Content. S&P Global Parties are not responsible for any errors or omissions (negligent or otherwise), regardless of the cause, for the results obtained from the use of the Content, or for the security or maintenance of any data input by the user. The Content is provided on an "as is" basis. S&P GLOBAL PARTIES DISCLAIM ANY AND ALL EXPRESS OR IMPLIED WARRANTIES, INCLUDING, BUT NOT LIMITED TO, ANY WARRANTIES OF MERCHANTABILITY OR FITNESS FOR A PARTICULAR PURPOSE OR USE, FREEDOM FROM BUGS, SOFTWARE ERRORS OR DEFECTS, THAT THE CONTENT'S FUNCTIONING WILL BE UNINTERRUPTED OR THAT THE CONTENT WILL OPERATE WITH ANY SOFTWARE OR HARDWARE CONFIGURATION. In no event shall S&P Global Parties be liable to any party for any direct, indirect, incidental, exemplary, compensatory, punitive, special or consequential damages, costs, expenses, legal fees, or losses (including, without limitation, lost income or lost profits and opportunity costs or losses caused by negligence) in connection with any use of the Content even if advised of the possibility of such damages.

Credit-related and other analyses, including ratings, and statements in the Content are statements of opinion as of the date they are expressed and not statements of fact. S&P's opinions, analyses and rating acknowledgment decisions (described below) are not recommendations to purchase, hold, or sell any securities or to make any investment decisions, and do not address the suitability of any security. S&P assumes no obligation to update the Content following publication in any form or format. The Content should not be relied on and is not a substitute for the skill, judgment and experience of the user, its management, employees, advisors and/or clients when making investment and other business decisions. S&P does not act as a fiduciary or an investment advisor except where registered as such. While S&P has obtained information from sources it believes to be reliable, S&P does not perform an audit and undertakes no duty of due diligence or independent verification of any information it receives. Rating-related publications may be published for a variety of reasons that are not necessarily dependent on action by rating committees, including, but not limited to, the publication of a periodic update on a credit rating and related analyses.

To the extent that regulatory authorities allow a rating agency to acknowledge in one jurisdiction a rating issued in another jurisdiction for certain regulatory purposes, S&P reserves the right to assign, withdraw, or suspend such acknowledgement at any time and in its sole discretion. S&P Parties disclaim any duty whatsoever arising out of the assignment, withdrawal, or suspension of an acknowledgment as well as any liability for any damage alleged to have been suffered on account thereof.

S&P Global keeps certain activities of its divisions separate from each other in order to preserve the independence and objectivity of their respective activities. As a result, certain divisions of S&P Global may have information that is not available to other S&P Global divisions. S&P Global has established policies and procedures to maintain the confidentiality of certain non-public information received in connection with each analytical process.

S&P Global may receive compensation for its ratings and certain analyses, normally from issuers or underwriters of securities or from obligors. S&P Global reserves the right to disseminate its opinions and analyses. S&P Global's public ratings and analyses are made available on its Web sites, www.standardandpoors.com (free of charge), and www.capitaliq.com (subscription), and may be distributed through other means, including via S&P Global publications and third-party redistributors. Additional information about our ratings fees is available at www.standardandpoors.com/usratingsfees.

Australia: S&P Global Ratings Australia Pty Ltd holds Australian financial services license number 337565 under the Corporations Act 2001. S&P Global Ratings' credit ratings and related research are not intended for and must not be distributed to any person in Australia other than a wholesale client (as defined in Chapter 7 of the Corporations Act).

STANDARD & POOR'S, S&P and RATINGSDIRECT are registered trademarks of Standard & Poor's Financial Services LLC.

spglobal.com/ratings