

The Ratings View

April 3, 2024

This report does not constitute a rating action.

Key Takeaways

- Improving global credit conditions point to a third-quarter peak in defaults.
- The number of global corporate defaults nearly doubled to 153 in 2023.
- Our latest EBITDA addback analysis continues to show that growth and leverage forecasts are over-optimistic at deal inception.

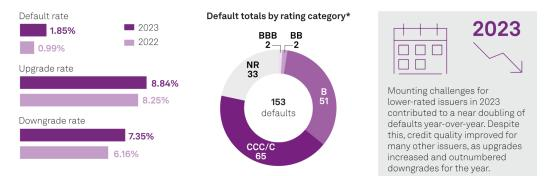
We expect defaults to peak around the fall, then remain near current levels by the end of the

year. Although economic growth has held up better than expected, slowing growth and stillelevated interest rates will pressure low rated corporates in consumer-related sectors and emerging markets. Market relief at receding recession risks has provided an opportunistic window for issuers to refinance debt, albeit at noticeably higher rates. Nevertheless, risks remain elevated. Factors that could derail our base case and lead to weaker business activity and market liquidity include a more severe economic downturn, a longer-than-expected period of high rates, a worsening geopolitical landscape, and challenges for China.

Global Credit Conditions Q2 2024: Between Economic Resilience And Market Exuberance

The number of global corporate defaults nearly doubled to 153 in 2023, from 85 in 2022, as higher interest rates added to pressure on the lowest-rated issuers. The consumer/services sector led the global tally for a third straight year, accounting for 25% of defaults. Of the defaulters that were rated at the start of the year, all but two were speculative-grade: Silicon Valley Bank and its parent SVB Financial Group, which we rated in the 'BBB' category at the start of 2023. Even as defaults rose, credit quality broadly improved. We upgraded more issuers (8.8%) than we downgraded (7.4%), and the one-year global Gini ratio (a measure of ratings performance) rose by 7.6 percentage points to 90.7%.

2023 global corporate default and transition study snapshot



*Rating category shows rating one year prior to default. NR--Not rated. Source: S&P Global Ratings.

Default, Transition, and Recovery: 2023 Annual Global Corporate Default And Rating Transition Study

Contacts

Gareth Williams

London Head of Corporate Credit Research +44-20-7176-7226 gareth.williams@spglobal.com

Gregg Lemos-Stein

New York Chief Analytical Officer, Corporate Ratings +1-212-438-1809 gregg.lemos-stein@spglobal.com

Joe Maguire

New York Lead Research Analyst joe.maguire@spglobal.com



Our latest EBITDA addback analysis continues to show a correlation between the magnitude of addbacks at deal inception and the severity of management projection misses. Data for the

latest cohort of companies shows a slight improvement in earnings projection. Time will tell if this is an anomaly or an early sign of a fundamental shift toward more realizable projections at deal inception. Companies continue to overestimate debt repayment and actual leverage continues to be far in excess of management projections. In general, EBITDA addbacks remain elevated. Those for deals originated in 2022 represent over 29% of management projected EBITDA and almost 55% of last-12-months reported EBITDA in our latest sample of large mergers, acquisitions, and leveraged buyout transactions. Escalated addbacks create higher event risk and potential credit degradation as company-adjusted EBITDA often defines the size and flexibility companies have under debt agreements.

Leveraged Finance: Adding Up: EBITDA Addback Study Shows Moderate Improvement In Earnings Projection Accuracy

The collapse of the Francis Scott Key Bridge in Baltimore, on March 26, could cause the

largest marine insurance losses in history; final losses remain highly uncertain at this stage. After the Dali, a Singapore-flagged container vessel, collided with the bridge, marine insurers could be called on to cover the cost of rebuilding the bridge and damage to the vessel and cargo, as well as business interruption and other liability claims. Nearly all marine insurance globally is provided by the International Group of P&I Clubs (the IG), which has ceded the majority of the risk to the global reinsurance market. A pool of global reinsurers, led by AXA XL, provides the IG with global reinsurance cover up to about \$3 billion. We anticipate that the protection and indemnity (P&I) clubs, AXA XL, and the global reinsurance sector will be able to manage their losses with no impact on ratings at this stage.

Baltimore Bridge Accident Could Cost More Than \$3 Billion And Still Only Dent Insurers' Earnings

Credit and CHIPS. The U.S. Department of Commerce announced it signed a nonbinding preliminary memorandum of term with Intel Corp. for up to \$8.5 billion in direct funding through the U.S. CHIPS (Creating Helpful Incentives to Produce Semiconductors Act) and Science Act to advance Intel's commercial semiconductor projects domestically. We believe Intel's funding allocation will soon unleash a flurry of grant announcements to other semiconductor manufacturers from a credit perspective, we view grants to semiconductor manufacturers favorably because they partially offset planned capital expenditures. With the exception of Intel, we have not included assumptions for grants from the U.S. CHIPS Act in our base-case financial forecasts of rated issuers. While favorable, any grants that would be awarded are unlikely to materially change our assessment of our rated issuers' credit profiles.

CHIPS Act Funding To Intel Sparks Revival For U.S. Semiconductor Manufacturing

China is rolling out incentives to spark consumer spending in goods ranging from air conditioners to cars to new houses. The various programs are designed to lift the hardest-hit sectors and meet an "around 5%" economic growth target set at the government's recent "Two Sessions" planning event. S&P Global Ratings views these programs as expanded versions of or new twists to existing policies. We see them as China's effort to reprioritize goals and reallocate resources. We believe some sectors will be clear beneficiaries of these programs. For others, the situation could have downsides, including higher debt or exposure to riskier assets.

Credit FAQ: What Are The Credit Implications Of China's Various Programs To Support Growth?

Asset Class Highlights

Corporates

Notable publications include:

- Power Sector Update: The Piper At The Gates Of Dawn
- <u>Default, Transition, and Recovery: 2023 Annual Global Corporate Default And Rating</u>
 <u>Transition Study</u>
- <u>Credit FAQ: Global Medical Device Demand To Remain Steady In The Era Of GLP-1s</u>
- The Recovery Route For U.S. Transportation Sectors Is Likely To Be Slow
- Asia-Pacific Sector Roundup Q2 2024: A Nuanced Recovery
- Leveraged Finance: Adding Up: EBITDA Addback Study Shows Moderate Improvement In
 Earning Projection Accuracy
- <u>CHIPS Act Funding To Intel Sparks Revival For U.S. Semiconductor Manufacturing</u>

Financial Institutions

- In the U.S., we revised the rating outlook on JPMorgan Chase & Co. (JPM) to positive from stable. The positive outlook reflects our view that given JPM's business strength and diversification, we believe it is well positioned to deliver peer-leading results under various macroeconomic scenarios. See: <u>Research Update: JPMorgan Chase Outlook Revised To</u> <u>Positive On Franchise Strength And Ability To Deliver Solid Results; Ratings Affirmed</u>
- In the Middle East, we revised the rating outlook on Oman-based BankMuscat to positive from stable. The outlook revision takes into account the improving performance of key sectors, such as tourism, transportation (mainly shipping), and utilities, coupled with higher economic growth.
- We published several commentaries and bulletin, including:
 - <u>S&P Global Ratings' Response To The Basel Committee's Consultation On</u> <u>Cryptoasset Standard Amendments</u>
 - <u>Funding Costs Will Remain High As Maturities Rise For North American</u> <u>Nonbank Financial Institutions</u>
 - Rating Component Scores For U.S., Canadian, And Bermudian Banks (March 2024)
 - <u>Bulletin: Bank of Communications Faces Capital Pressure As Total Loss-</u> <u>Absorbing Capacity Deadline Nears</u>
 - o <u>Bulletin: ICBC Can Navigate Prolonged Property Market Weakness</u>
 - <u>Bulletin: Agricultural Bank of China Can Withstand China's Subdued Economic</u> <u>Recovery</u>

Research Contributors

Financial Institutions Alexandre Birry alexandre.birry@spglobal.com

Mehdi El mrabet mehdi.el-mrabet@spglobal.com

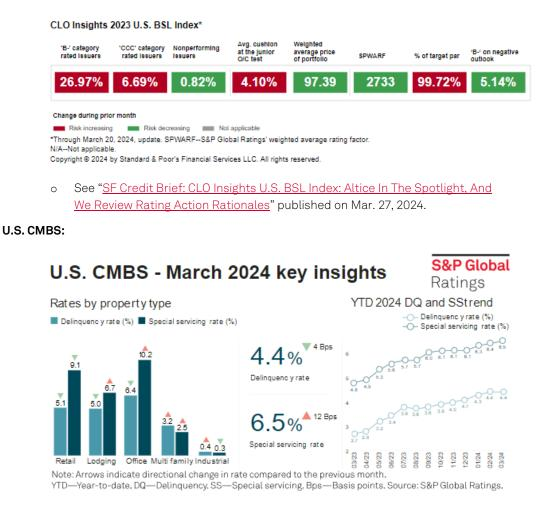
Structured Finance Winston Chang winston.chang@spglobal.com

Sovereign

- <u>Assessing Brazil's Potential Path To Investment Grade</u>
- <u>Default, Transition, and Recovery: 2023 Annual Global Sovereign Default And Rating</u> <u>Transition Study</u>
- <u>Oman Outlook Revised To Positive On Strengthening Fiscal Position; 'BB+/B' Ratings</u>
 <u>Affirmed</u>
- <u>Morocco Outlook Revised To Positive On Improving Socioeconomic And Budgetary Reform</u>
 <u>Trajectory; 'BB+/B' Ratings Affirmed</u>
- <u>Turks and Caicos Islands Outlook Revised To Positive From Stable On Prospects For</u> <u>Improved Economic Resilience</u>

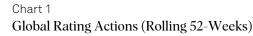
Structured Finance

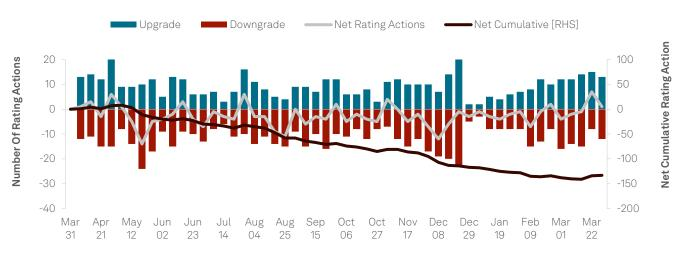
- U.S and EMEA Structured Finance: S&P Global Ratings published its round-up of the latest credit developments and underlying performance indicators observed across U.S. structured finance sectors (see "U.S. Structured Finance Chart Book: March 2024," published March 26, 2024). S&P Global Ratings also published on March 28, 2024 its "EMEA Structured Finance Chart Book: March 2024". The report includes a roundup of the latest new issuance and credit developments that we have observed across structured finance sectors, along with data on issuance drivers, recent rating actions, and underlying performance indicators. We also highlight the key takeaways from our recent research publications.
- **Global Covered Bonds:** The main driver behind strong covered bonds issuance is the retreat of central bank liquidity schemes, according to S&P Global Ratings' latest global covered bond insights report published on March 27, 2024. The report, titled "<u>Global Covered Bond</u> <u>Insights Q2 2024: Strong Start To The Year For Issuance</u>", says issuance started the year on a robust footing, with broadly similar volumes compared to the same period in 2023.
- **U.S. CLO:** There were a couple recent commentaries published. Here are a few "Key Takeaways" from the first commentary:
 - Diversification spreads out risks across loan portfolios, which is important given the relatively long lifespan of CLO transactions. While portfolio diversity can mitigate idiosyncratic risks, too much diversity can also guarantee some exposure to the next troubled sector.
 - CLO portfolio obligor diversity has doubled over the past 20 years, although the footprint of the most widely held issuers within CLO portfolios has declined as CLO 2.0s began to diversity into smaller issuers (many rated 'B-') around 2017.
 - We analyzed reinvesting CLO portfolios during 2020 (year of the pandemic) as well as during 2023 (a period of slower economic growth) based on their levels of obligor and industry diversity.
 - Overall, CLO transactions with low obligor and high industry diversity showed weaker performance during both time periods.
 - See "<u>CLO Spotlight: The Impact Of Asset Diversification On CLO Performance</u>" published March 26, 2024. The following is the second commentary.



- See "<u>SF Credit Brief: U.S. CMBS Overall Delinquency Rate Declined By 4 Bps To</u> <u>4.4% In March 2024; Multifamily Had The Highest Increase</u>" published March 28, 2024.
- China ABS and RMBS: Here are a few "Key Takeaways" from a recent commentary:
 - The weighted-average 30-plus-day delinquency rate for auto asset-backed securities (ABS) that we rate moved up to 0.37% in February 2024 from 0.29% in January 2024, while the severe delinquency rate also increased by 5 basis points (bps) to 0.17% over the same period.
 - The three-month median of coupons on the most senior tranches of auto ABS remained at 2.55%. There was no new auto transaction priced in February 2024.
 - The weighted-average 30-plus-day delinquency ratio of residential mortgagebacked securities (RMBS) that we rate inched up to 2.92% in February from 2.80% in January.
 - The performance of our rated auto ABS and RMBS transactions has been stable. Coupon rates of auto ABS are likely to fall in the following months after a series of monetary easing measures.
 - See "<u>China Securitization: ABS And RMBS Tracker February 2024</u>" published March 28, 2024.

- North America Triple-Net Lease ABS: See "<u>North America Triple-Net Lease ABS Newsletter</u> <u>March 2024</u>" published March 28, 2024.
- **Tobacco Settlement-Backed Bonds:** See "<u>Continued High U.S. Cigarette Shipment Volume</u> <u>Decline Not Expected To Affect Tobacco Settlement-Backed Bond Ratings</u>" published March 29, 2024.
- Austrialian RMBS and Covered Bonds: Here are a few "Key Takeaways" from a recent commentary:
 - Australian property prices have outpaced income growth for most of the past two decades.
 - This widening gap adds to economic imbalances.
 - We recently published a request for comment to revise our approach for assessing residential loans in Australia, New Zealand, and Singapore.
 - See "<u>Asset Price Risks: Income And Residential Property Values Diverge For</u> <u>Australian RMBS And Covered Bonds</u>" published March 24, 2024.





Source: S&P Global Ratings. Net rating actions means downgrades minus upgrades. Net cumulative means total net rating actions. Data as of March 29, 2024. Global rating actions include actions on both financial and non-financial corporates and sovereign issuers.

Table 1

Recent Rating Actions

Date	Action	lssuer	Industry	Country	То	From	Debt vol (mil. \$)
28-Mar	Downgrade	Altice France S.A.	Telecommunications	France	CCC+	B-	25,804
27-Mar	Downgrade	Paramount Global	Media & Entertainment	U.S.	BB+	BBB-	18,379
28-Mar	Downgrade	<u>Genesee & Wyoming Inc.</u> (Brookfield Corp.)	Transportation	U.S.	BB	BB+	10,075
28-Mar	Upgrade	ABB Ltd.	Capital Goods	Switzerland	А	A-	9,318
27-Mar	Upgrade	Lorca Telecom Bidco S.A.U.	Telecommunications	Spain	BB	В	5,690
26-Mar	Upgrade	Merlin Properties Socimi, S.A.	Homebuilders/Real Estate Co.	Spain	BBB+	BBB	3,568
29-Mar	Upgrade	Sunsource Borrower LLC	Capital Goods	U.S.	В	B-	3,370
25-Mar	Upgrade	<u>Fortum Oyj</u>	Utilities	Finland	BBB+	BBB	2,865
25-Mar	Downgrade	Perrigo Company plc	Consumer Products	Ireland	BB-	BB	2,650
25-Mar	Downgrade	<u>Agiliti Inc.</u>	Media & Entertainment	U.S.	В	B+	2,360

Source: S&P Global Ratings Credit Research & Insights. Data as of March 29, 2024. U.S. means United States, U.K. means United Kingdom and U.A.E. means United Arab Emirates. NBFI - NonBank Financial Institutions (ex. Insurance)

For further credit market insights, please see our This Week In Credit newsletter.



Copyright 2024 © by Standard & Poor's Financial Services LLC. All rights reserved.

No content (including ratings, credit-related analyses and data, valuations, model, software or other application or output therefrom) or any part thereof (Content) may be modified, reverse engineered, reproduced or distributed in any form by any means, or stored in a database or retrieval system, without the prior written permission of Standard & Poor's Financial Services LLC or its affiliates (collectively, S&P). The Content shall not be used for any unlawful or unauthorized purposes. S&P and any third-party providers, as well as their directors, officers, shareholders, employees or agents (collectively S&P Parties) do not guarantee the accuracy, completeness, timeliness or availability of the Content. S&P Parties are not responsible for any errors or omissions (negligent or otherwise), regardless of the cause, for the results obtained from the use of the Content, or for the security or maintenance of any data input by the user. The Content is provided on an "as is" basis. S&P PARTIES DISCLAIM ANY AND ALL EXPRESS OR IMPLIED WARRANTIES, INCLUDING, BUT NOT LIMITED TO, ANY WARRANTIES OF MERCHANTABILITY OR FITNESS FOR A PARTICULAR PURPOSE OR USE, FREEDOM FROM BUGS, SOFTWARE ERORS OR DEFECTS, THAT THE CONTENT'S FUNCTIONING WILL BE UNINTERRUPTED OR THAT THE CONTENT WILL OPERATE WITH ANY SOFTWARE OR HARDWARE CONFIGURATION. In no event shall S&P Parties be liable to any party for any direct, indirect, incidental, exemplary, compensatory, punitive, special or consequential damages, costs, expenses, legal fees, or losses (including, without limitation, lost income or lost profits and opportunity costs or losses caused by negligence) in connection with any use of the Content even if advised of the possibility of such damages.

Credit-related and other analyses, including ratings, and statements in the Content are statements of opinion as of the date they are expressed and not statements of fact. S&Ps opinions, analyses, and rating acknowledgment decisions (described below) are not recommendations to purchase, hold, or sell any securities or to make any investment decisions, and do not address the suitability of any security. S&P assumes no obligation to . update the Content following publication in any form or format. The Content should not be relied on and is not a substitute for the skill, judgment and experience of the user, its management, employees, advisors and/or clients when making investment and other business decisions. S&P does not act as a fiduciary or an investment advisor except where registered as such. While S&P has obtained information from sources it believes to be reliable, S&P does not perform an audit and undertakes no duty of due diligence or independent verification of any information it receives. Ratingrelated publications may be published for a variety of reasons that are not necessarily dependent on action by rating committees, including, but not limited to, the publication of a periodic update on a credit rating and related analyses.

To the extent that regulatory authorities allow a rating agency to acknowledge in one jurisdiction a rating issued in another jurisdiction for certain regulatory purposes, S&P reserves the right to assign, withdraw, or suspend such acknowledgement at any time and in its sole discretion. S&P Parties disclaim any duty whatsoever arising out of the assignment, withdrawal, or suspension of an acknowledgment as well as any liability for any damage alleged to have been suffered on account thereof.

S&P keeps certain activities of its business units separate from each other in order to preserve the independence and objectivity of their respective activities. As a result, certain business units of S&P may have information that is not available to other S&P business units. S&P has established policies and procedures to maintain the confidentiality of certain nonpublic information received in connection with each analytical process.

S&P may receive compensation for its ratings and certain analyses, normally from issuers or underwriters of securities or from obligors. S&P reserves the right to disseminate its opinions and analyses. S&P's public ratings and analyses are made available on its Web sites, www.spglobal.com/ratings (free of charge) and www.ratingsdirect.com (subscription) and may be distributed through other means, including via S&P publications and third-party redistributors. Additional information about our ratings fees is available at www.spglobal.com/ratings/usratingsfees.

STANDARD & POOR'S, S&P and RATINGSDIRECT are registered trademarks of Standard & Poor's Financial Services LLC.