This Week In Credit

Downgrades In Focus

This report does not constitute a rating action.

(Editor's note: This Week In Credit will take a short break. We plan to publish the next update on Jan. 13, 2025)

Dec. 16, 2024

Key Takeaways

- Despite a balanced week for rating actions, of the top seven by rated debt amount six were downgrades. Notably, we downgraded Intel Corp. for the third time this year.
- Downgrades included one fallen angel, U.S. financial institution Prospect Capital Corp. One issuer became a new Risky Credit (issuers in the 'CCC' rating category), consumer products issuer IM Group.
- All but one of this week's upgrades were to speculative-grade rated companies, primarily from issuers rated 'B' or below. There were no new rising stars.
- We lowered to 'SD' our ratings on U.S.-based retail/restaurants firm Empire Today LLC, due to a distressed exchange. One issuer with a confidential rating also defaulted.

Ratings performance trends

Arrows indicate week over week trend $oldsymbol{\textcircled{O}}$				Positive	No ch	ange 🗖	Negative	
Rating actions				Rating transitions				
Upgrades	Downgrades	Positive OLCW changes	Negative OLCW changes	Rising stars	Fallen angels	Risky credits	Defaults	
8 🔿	9 🔿	12 🕹	5 🕁	0 🕁	1	1	2 🗇	

Industries most at risk							U.S. distress ratio
Net outlook bias	Potential fallen angels		Weakest links				
Chemicals, packaging, and environmental services	6	Utilities		36	Consumer products	1	3.7% 🕁

Ratings at a glance								
North A	merica	Euro	оре	Asia-Pacific				
Net outlook bias	-8.1% 🕥	Net outlook bias	-3.8% 🕥	Net outlook bias	-1.3%			
Potential fallen angels ratio	3.2% 🕁	Potential fallen angels ratio	3.4%	Potential fallen angels ratio	2.6%			
Weakest links ratio	12.2% 🔿	Weakest links ratio	7.9% 个	Weakest links ratio	5.5%			

Data as of Dec. 12, 2024. Note: Weekly rating actions, weekly transitions, and industries most at risk are all global data. Data excludes structured and public finance. Upgrades and downgrades exclude no-debt corporate rating actions and confidential rating actions. Downgrades exclude transitions to default. Defaults from confidential issuers are included in the default tally. OLCW--Outlook/CreditWatch. Source: S&P Global Ratings Credit Research & Insights.

Contacts

Erik Wisentaner London erik.wisentaner@spglobal.com

S&P Global

Ratings

Patrick Drury Byrne Dublin patrick.drurybyrne@spglobal.com

Ekaterina Tolstova Frankfurt ekaterina.tolstova@spglobal.com

Media Contacts

Jeff Sexton New York jeff.sexton@spglobal.com

Michelle James

London michelle.james@spglobal.com

Michelle Lei

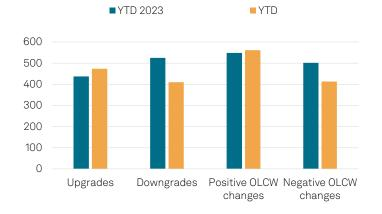
Beijing michelle.lei@spglobal.com

Year To This Week

Chart 1

Rating actions

Year-to-date total

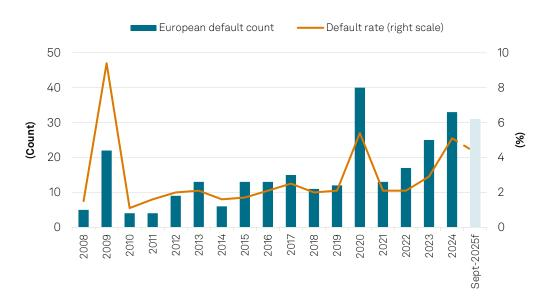


Data as of Dec. 12, 2024 (2023 data is through Dec. 7). YTD--Year to date. OLCW--Outlook/CreditWatch. Source: S&P Global Ratings Credit Research & Insights.

Chart Of The Week

Chart 3

European defaults remain elevated

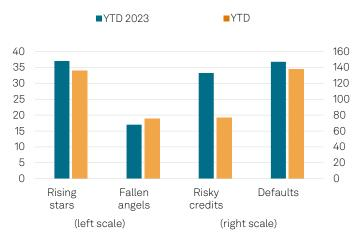


This chart was first published in "Default, Transition, and Recovery: Defaults On Track To Close The Year Below 2023 Levels" on Dec. 11, 2024. Data as of Nov. 30, 2024. Data have been updated to reflect confidential issuers. Default rate is as of Nov. 30 for each year, the default rate as of Nov. 30, 2024, is estimated. f--Forecast. Source: S&P Global Ratings Credit Research & Insights.

Chart 2

Rating transitions

Year-to-date total



Data as of Dec. 12, 2024 (2023 data is through Dec. 7). YTD--Year to date. Source: S&P Global Ratings Credit Research & Insights.

Related Research

Credit Trends: U.S. Corporate Bond Yields As Of Dec. 11, 2024, Dec. 12, 2024

Default, Transition, and Recovery: Global Speculative-Grade Corporate Default Rate To Decline To 3.5% By September 2025, Dec. 12, 2024

Default, Transition, and Recovery: Defaults On Track To Close The Year Below 2023 Levels, Dec. 11, 2024

Upcoming Webinars

Insurance In Focus, Dec. 17, 2024

spglobal.com/ratings/CreditMarketResearch

Credit Market Conditions

Chart 4

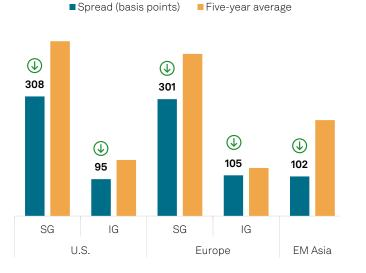
Benchmark yields



Data as of Dec. 12, 2024. Source: S&P Global Ratings Credit Research & Insights, Refinitiv, ICE Data Indices, Federal Reserve Bank of St. Louis. Economics & Country Risk from IHS Markit. Short-term rates: U.S., SOFR; Germany, euro short-term rate; China, DR007; and Japan, uncollateralized overnight call rate.

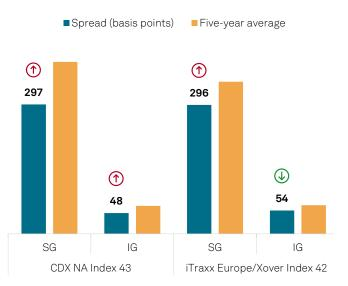
Chart 5

Secondary market credit spreads



CDS pricing

Chart 6



Data as of Dec. 12, 2024. The arrows indicate weekly trends. SG--Speculative-grade. IG--Investment-grade. EM--Emerging market. Sources: S&P Global Ratings Credit Research & Insights, ICE Data Indices LLC, ICE BofA Euro High-Yield Index Option-Adjusted Spread, retrieved from the Federal Reserve Bank of St. Louis, S&P Dow Jones Indices.

Table 1

Top 10 upgrades and downgrades by debt

Date	Action	Issuer	Industry	Country	То*	From*	Debt volume (mil. \$)
Dec. 10, 2024	Downgrade	Intel Corp.	High technology	U.S.	BBB/Stable	BBB+/Negative	51,475
Dec. 11, 2024	Downgrade	Altice France S.A. (Altice Europe N.V.)	Telecommunications	France	CCC/ Developing	CCC+/ Developing	25,625
Dec. 9, 2024	Downgrade	Eversource Energy	Utilities	U.S.	BBB+/Stable	A-/Negative	23,283
Dec. 6, 2024	Downgrade	Prospect Capital Corp.	Financial institutions	U.S.	BB+/Stable	BBB-/Negative	13,631
Dec. 11, 2024	Upgrade	Grifols S.A.	Health care	Spain	B+/Stable	B/Stable	9,958
Dec. 6, 2024	Downgrade	Gray Television Inc.	Media and entertainment	U.S.	B-/Stable	B/Negative	6,625
Dec. 6, 2024	Downgrade	AMG Critical Materials N.V.	Metals, mining, and steel	Netherlands	B/Stable	B+/Stable	1,350
Dec. 11, 2024	Upgrade	Twilio Inc.	High technology	U.S.	BB+/Stable	BB/Stable	1,000
Dec. 9, 2024	Upgrade	Perimeter Holdings LLC, (Perimeter Solutions Inc.)	Chemicals, packaging and environmental services	U.S.	B+/Stable	B/Negative	675
Dec. 6, 2024	Upgrade	Enerflex Ltd.	Utilities	Canada	BB/Stable	BB-/Positive	625

Data as of Dec. 12, 2024. Note: Rating actions include financial and nonfinancial corporates and sovereign issuer credit ratings. Excludes no-debt corporate rating actions and confidential rating actions. *Long-term issuer credit rating/outlook or CreditWatch status. Downgrades include defaults. SD--Selective default. D--Default. Source: S&P Global Ratings Credit Research & Insights.

Table 2

Last week's defaults

Date	Parent company	Country/market	Subsector	То	From	Reason
Dec. 9, 2024	Confidential	Confidential	Consumer products	D	CCC-	Confidential
Dec. 11, 2024	Empire Today LLC	U.S.	Retail/restaurants	SD	CCC	Distressed exchange

Data as of Dec. 12, 2024. Excludes local currency defaults. Preliminary data. SD--Selective default. D--Default. Sources: S&P Global Ratings Credit Research & Insights, S&P Global Market Intelligence's CreditPro®.

Research Contributors

Suresh Kasa Mumbai **Amol Nakashe** Mumbai Deegant Pandya New York **Bushra Dawawala** Mumbai

Glossary And Abbreviations

Ratings Performance Trends

Fallen angels--Issuers downgraded to speculative-grade from investment-grade.

Investment-grade (IG)--Issuers rated 'BBB-' or above.

Negative bias--Percentage of issuers with a negative outlook or on CreditWatch.

Net outlook bias -- Percentage of issuers with a positive bias minus those with a negative bias.

OLCW--Outlooks and CreditWatch placements.

Positive bias -- Percentage of issuers with a positive outlook or CreditWatch placement.

Potential fallen angels--Issuers rated 'BBB-' with either a negative outlook or CreditWatch placement.

Potential fallen angel ratio--The number of potential fallen angels divided by the population of issuers rated in the 'BBB' category.

Rising stars--Issuers upgraded to investment-grade from speculative-grade.

Risky credits--Issuers in the 'CCC' rating category.

Speculative-grade (SG)--Issuers rated 'BB+' or below.

U.S. distress ratio--Proportion of speculative-grade issues with option-adjusted composite spreads of more than 1,000 basis points relative to U.S. Treasury bonds.

Weakest links--Issuers rated 'B-' and below with either a negative outlook or CreditWatch placement.

Weakest links ratio--The number of weakest links divided by the total speculative-grade ratings population.

Credit Market Conditions

CDS--Credit default swaps.

DR007--Seven-day repurchase rate for depositary institutions.

SOFR--Secured overnight financing rate.

Note: For definitions of ratings, outlooks, CreditWatch status, and other credit terms, see: "S&P Global Ratings Definitions."

Copyright © 2024 by S&P Global Ratings Financial Services LLC. All rights reserved.

No content (including ratings, credit-related analyses and data, valuations, model, software or other application or output therefrom) or any part thereof (Content) may be modified, reverse engineered, reproduced or distributed in any form by any means, or stored in a database or retrieval system, without the prior written permission of S&P Global Ratings Financial Services LLC or its affiliates (collectively, S&P). The Content shall not be used for any unlawful or unauthorized purposes. S&P and any third-party providers, as well as their directors, officers, shareholders, employees or agents (collectively S&P Parties) do not guarantee the accuracy, completeness, timeliness or availability of the Content. S&P Parties are not responsible for any errors or omissions (negligent or otherwise), regardless of the cause, for the results obtained from the use of the Content, or for the security or maintenance of any data input by the user. The Content is provided on an "as is" basis. S&P PARTIES DISCLAIM ANY AND ALL EXPRESS OR IMPLIED WARRANTIES, INCLUDING, BUT NOT LIMITED TO, ANY WARRANTIES OF MERCHANTABILITY OR FITNESS FOR A PARTICULAR PURPOSE OR USE, FREEDOM FROM BUGS, SOFTWARE ERRORS OR DEFECTS, THAT THE CONTENT'S FUNCTIONING WILL BE UNINTERRUPTED OR THAT THE CONTENT WILL OPERATE WITH ANY SOFTWARE OR HARDWARE CONFIGURATION. In no event shall S&P Parties be liable to any party for any direct, incidental, exemplary, compensatory, punitive, special or consequential damages, costs, expenses, legal fees, or losses (including, without limitation, lost income or lost profits and opportunity costs or losses caused by negligence) in connection with any use of the Content even if advised of the possibility of such damages.

Credit-related and other analyses, including ratings, and statements in the Content are statements of opinion as of the date they are expressed and not statements of fact. S&P's opinions, analyses and rating acknowledgment decisions (described below) are not recommendations to purchase, hold, or sell any securities or to make any investment decisions, and do not address the suitability of any security. S&P assumes no obligation to update the Content following publication in any form or format. The Content should not be relied on and is not a substitute for the skill, judgment and experience of the user, its management, employees, advisors and/or clients when making investment and other business decisions. S&P does not act as a fiduciary or an investment advisor except where registered as such. While S&P has obtained information from sources it believes to be reliable, S&P does not perform an audit and undertakes no duty of due diligence or independent verification of any information it receives. Rating-related publications may be published for a variety of reasons that are not necessarily dependent on action by rating committees, including, but not limited to, the publication of a periodic update on a credit rating and related analyses.

To the extent that regulatory authorities allow a rating agency to acknowledge in one jurisdiction a rating issued in another jurisdiction for certain regulatory purposes, S&P reserves the right to assign, withdraw or suspend such acknowledgment at any time and in its sole discretion. S&P Parties disclaim any duty whatsoever arising out of the assignment, withdrawal or suspension of an acknowledgment as well as any liability for any damage alleged to have been suffered on account thereof.

S&P keeps certain activities of its business units separate from each other in order to preserve the independence and objectivity of their respective activities. As a result, certain business units of S&P may have information that is not available to other S&P business units. S&P has established policies and procedures to maintain the confidentiality of certain non-public information received in connection with each analytical process.

S&P may receive compensation for its ratings and certain analyses, normally from issuers or underwriters of securities or from obligors. S&P reserves the right to disseminate its opinions and analyses. S&P's public ratings and analyses are made available on its websites, www.spglobal.com/ratings (free of charge), and www.spglobal.com/ratings (free of charge). Additional information about our ratings fees is available at www.spglobal.com/usratingsfees.

STANDARD & POOR'S, S&P and RATINGSDIRECT are registered trademarks of S&P Global Ratings Financial Services LLC.